Real life technology transfer experiences – factors driving success, and lessons learned

# **JACCER**

UN APCTT-ESCAP regional workshop on new paradigm in technology transfer and commercialization

Ghaziabad, India, July 8-10, 2019

### Key messages

Recap from our previous APCTT-ESCAP presentation – we are facing a new world market, where all players need a real strategy

The role of nations in power, prosperity and poverty – understanding the effect of originating nation institutions

When the big squabble, doors can open but also close fast – politics can have big effects

Urge to internationalize might prompt quick sales approaches but growth SMEs need to execute a systematic strategy

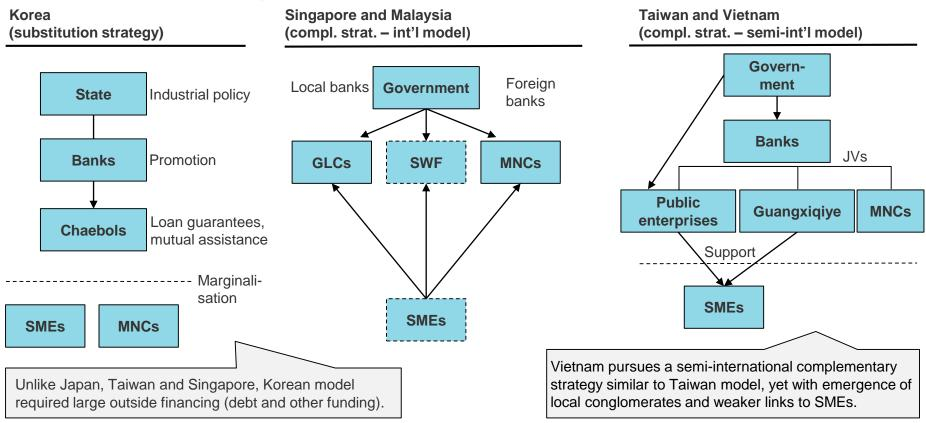
Case studies on growth – understanding the big picture and considering all angles is key for success

Conclusion and Q&A



### Korea pursued substitution, while Malaysia, Taiwan and Vietnam pursued complementary strategy – the choice had effects on SMEs

#### Comparison on national growth models



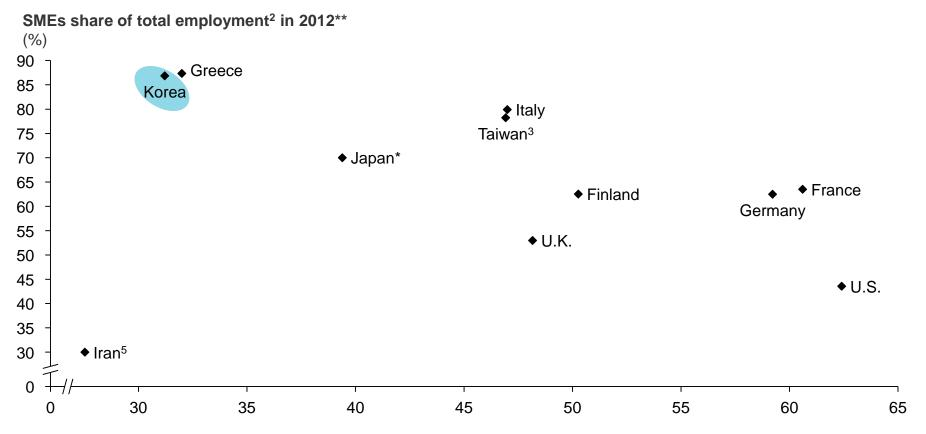
Note: MNC = multinational company, SME = small and medium sized enterprise, GLC = government linked company, SWF = sovereign wealth fund, SOE = 100% state owned enterprise, Guangxiqiye = local business groups; China applies a modified substitution strategy, leveraging JVs to expediate tech transfer process.

Source: Shin, Chang, Restructuring Korea Inc., pp. 11-22; Ha Thanh, Nguyen & Klaus Meyer (2004); Van Chung, Vu (2015); Reddal analysis.



## A burning issue of Korean economy is that the SME sector is extremely inefficient and employs a large share of the population

#### SMEs contribution to overall economy by country

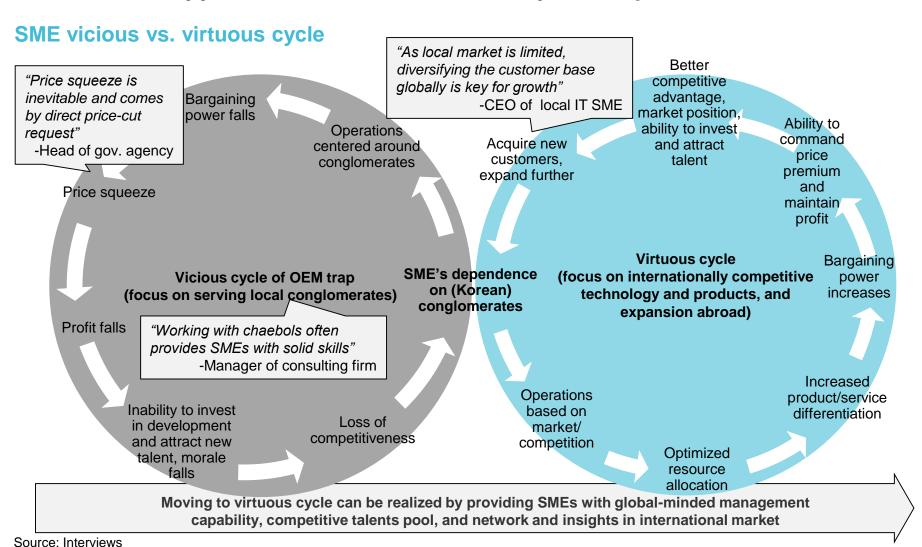


GDP per hour worked<sup>1</sup> in 2015\*

\*Used 2013 number of labor forces and 2016 GDP for Iran and 2014 data for Korea and the U.S.; \*\*Used 2013 data for Korea. (PPP) Source: ¹OECD, *Compendium of Productivity Indicators* (2016); ²OECD, *Entrepreneurship at a Glance* (2015); ³Ministry of economic affairs of the R.O.C and The conference board total economy database; ⁴General Statistics Office of Vietnam; ⁵ Statistical Center of Iran (<a href="www.amar.org.ir">www.amar.org.ir</a>).



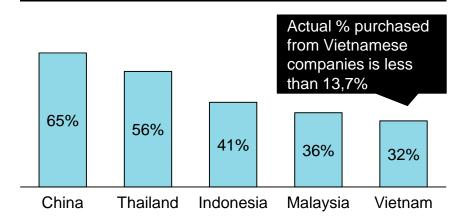
### Korean SMEs are often locked in vicious cycle, as SMEs are complacent with their role as supplier – transition to virtuous cycles requires internationalization



## Localization rate and local (Vietnamese) supplier quality assessments highlight the competitiveness issue of Vietnamese players

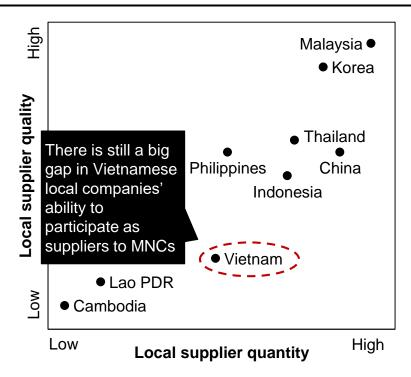
#### **Competitiveness of Vietnamese suppliers**

Localization rate\* of Japanese-invested manufacturers by country, 2015



- Out of 32% Japanese local sourcing in Vietnam, 45% was sourced from Japanese companies operating in Vietnam and 14% from Taiwanese companies operating in Vietnam
- Low localization rate has directly affected Japanese invested companies' profitability in Vietnam
- Vietnam has been cooperating with Japan since 2000s to build supporting industries but have failed to realize two planned supporting industrial parks after 14 years

Local supplier quantity and quality\*\*, 2015



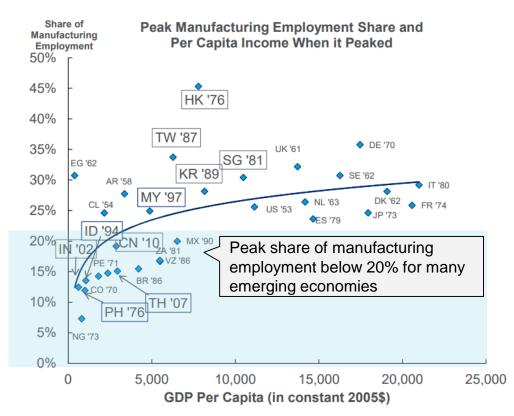
\*Localization rate is defined as % of raw material and intermediary goods sourced locally, \*\*Based on OECD ranking of 140 countries Source: JETRO annual survey, OECD, press articles



# Avoiding OEM trap is even more critical for SMEs in developing nations – advantage in manufacturing, arising out of cheap labor will diminish

Peak manufacturing employment share and GDP per capita when it peaked

Percent, constant 2005 USD



#### **Observations**

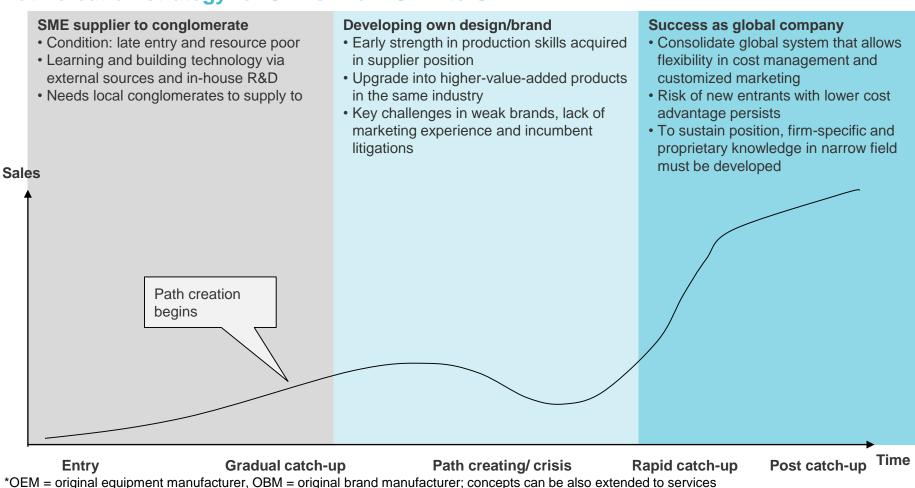
- Trade has induced productivity gaps to close faster than gap in income as manufacturers must follow similar international standards
- Manufacturing is becoming less labor-intensive also in developing economies; thus peaked share of manufacturing employment has declined
- Automation coupled with additive manufacturing making OEMs from developing economies risk becoming redundant

Source: GGDC-10 Sector database, World Bank Development Indicators, Citi Research in "Technology at work v2.0: The future is not what it used to be."

# SMEs in developing nations require a unique path creation strategy, where internationalization is an integral part of success

Path creation strategy for SMEs: from OEM to OBM\*

Source: Lee, Economic catchup and technological leapfrogging



© Reddal Inc. This material is Reddal proprietary.

### Young technology companies need to build internal R&D capabilities and leverage digital technologies and service platforms to drive growth

#### Tips on internationalization for technology SMEs



Avoid the OEM trap – being complacent in playing the role of part manufacturers in the global value chain.



Invest in internal R&D to develop internationally competitive technology and products, and expansion abroad.



Over-rely on low-cost advantages without realizing other value-adding advantages from local resources.



Digital technologies make cross-border collaboration more easily, which young companies can leverage to build optimal teams.



Overly ambitious expansion plan, risk stretching themselves too thin over mass expansion without a clear go-to-market strategy/strategies.



Digital and service platforms make scaled internationalization more feasible for young companies with local resources – but local know-how essential for success.



### Key messages

Recap from our previous APCTT-ESCAP presentation – we are facing a new world market, where all players need a real strategy

The role of nations in power, prosperity and poverty – understanding the effect of originating nation institutions

When the big squabble, doors can open but also close fast – politics can have big effects

Urge to internationalize might prompt quick sales approaches but growth SMEs need to execute a systematic strategy


Case studies on growth – understanding the big picture and considering all angles is key for success

Conclusion and Q&A



## Coase developed a basic theory of a firm, and this can partially be extended to nations as well

#### Ronald Coase main theses on the nature of the firm



"As long as there is a cost of using the pricemechanism, it is advantageous to organize within a firm and reduce uncertainty by making a promise of loyalty to a certain extent. Within a firm, an unsustainably large number of contracts is replaced by one."

"A firm stops growing at some point due to the law of diminishing returns to management: the cost of organizing rises with additional transactions due to inability to place resources effectively, and at some point surpasses the costs of carrying out the transaction in the open market. A firm therefore tends to be larger

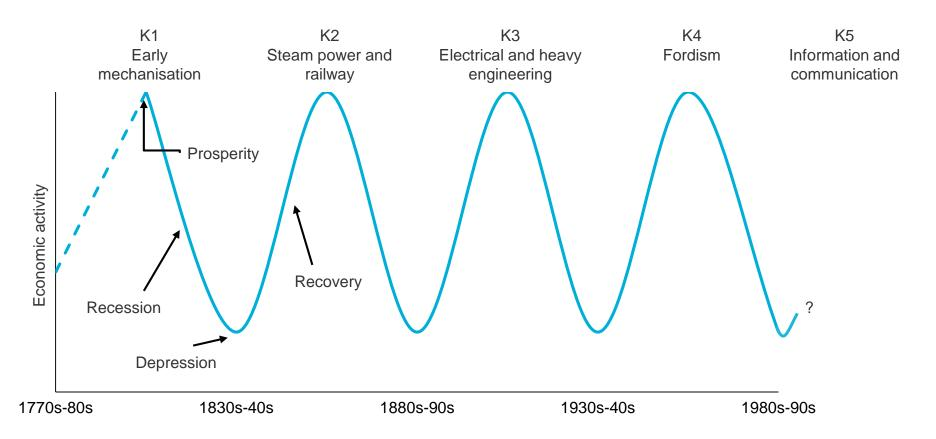
- The less the cost of organizing is and the slower the cost grows with expansion
- •The less likely is the entrepreneur to make mistakes and the smaller the probability of being inefficient grows with accepting additional transactions
- The less the supply price of factors of production rises as the firm grows larger"

Source: https://www.scribd.com/doc/156497850/Summary-Coase-1937-the-Nature-of-the-Firm.



# Earlier Kondratieff presented the notion of long-term waves in global economy and Schumpeter "creative destruction"

Kondratieff waves of growth and their main features



Source: Trott, Innovation Management and New Product Development, 5<sup>th</sup> ed., pp. 6-8, 54-55; see also Shin, The Global Financial Crisis and the Korean Economy



### These can now be connected to a theory of nations and their success – and it lends itself perhaps also back to ventures

**Basic concepts on structure of institutions Narrow** State building **Political** (China, N. Korea) centralization A NEW YORK TIMES AND WALL STREET JOURNAL BESTSELLER Nations can THE ORIGINS OF Most extractive follow different POWER, PROSPERITY, AND POVERTY institutions evolution paths Lack of WHY (Latin America, Sub (1 – England, 2 state Saharan Africa) – Turkev) NATIONS **Economic institutions Extractive** FAIL DARON ACEMOGLU JAMES A. ROBINSON Inclusive

**Political** 

institutions

**Democracies** (US, W. Europe) Somalia

**Broad** 

Distribution of power

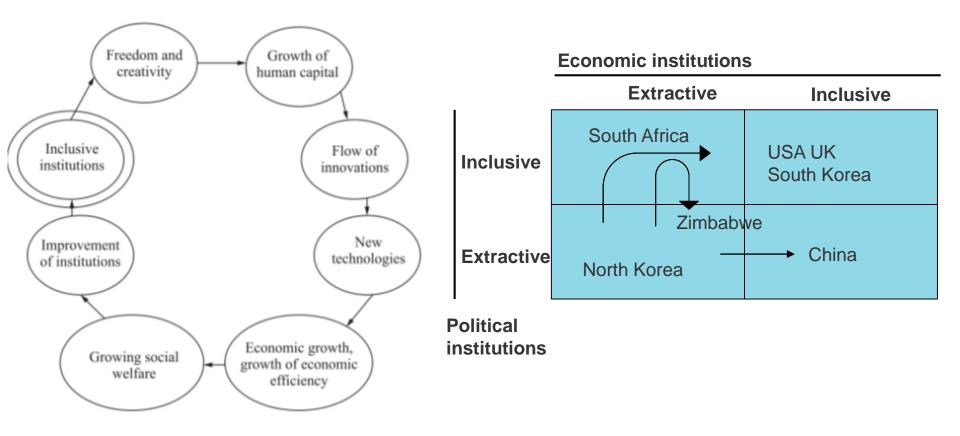
**Inclusive Democracies** (US, W. Europe) Soviet Russia China **Extractive** 

Source: Daren Acemoglu, MIT, State building: A political economy perspective.



### The basic idea is that innovation is driven by freedom and creativity; institutions can improve that by incentivizing everyone to participate

#### Rents and economic development



Source: Daren Acemoglu, James A. Robinson, Rents and economic development: the perspective of Why Nations Fail.



### Key messages

Recap from our previous APCTT-ESCAP presentation – we are facing a new world market, where all players need a real strategy

The role of nations in power, prosperity and poverty – understanding the effect of originating nation institutions

When the big squabble, doors can open but also close fast – politics can have big effects

Urge to internationalize might prompt quick sales approaches but growth SMEs need to execute a systematic strategy

Case studies on growth – understanding the big picture and considering all angles is key for success

Conclusion and Q&A



### Ongoing US-China trade wars might accelerate the internationalization of technology companies from developing countries, like Vietnam and Malaysia

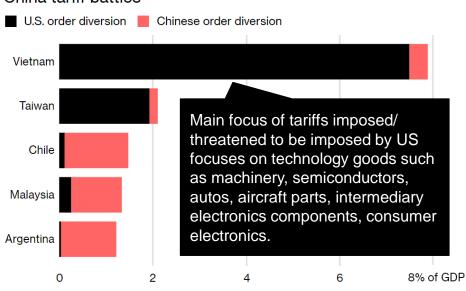
#### Implications of trade policies on internationalization trends – US-China trade wars

Vietnam stands to benefit mainly from US order diversions up to 8% GDP

US imports from Vietnam surged in Q1 in anticipation of tariffs wars
Q12019 YoY in US import volumes

**Vietnam Wins, Again** 

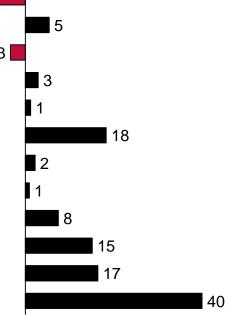
Third-party economies gain from goods diversion in U.S.-China tariff battles



China -14

Mexico
Canada -3

Japan
Germany
South Korea
United Kingdom
Ireland
Italy
India
France
Vietnam



Source: Nomura

Notes: U.S. trade diversion is American shift in orders due to higher tariffs on China; Chinese order diversion is that economy's order substitution due to higher

levies on U.S. Data are for year through Q1 2019



### However, Trump's recent threats and the EU-Vietnam FTA may make the situation of local Vietnamese tech firms more precarious

"

#### Implications of trade policies on internationalization trends – EU-Vietnam FTA

Recent comments on the trade from politicians in **US and Vietnam** 

Well, a lot of companies are moving to Vietnam, but Vietnam takes advantage of us even worse than China.

- US President Donald Trump (reportedly), June 2019

... would slap tariffs of up to 456 per cent on certain steel produced in South Korea or Taiwan which are then shipped to Vietnam for minor processing and finally exported to the United States.

- US Commerce Department, July 2019

The Ministry of Industry and Trade has warned local companies about possible moves by importing countries, including the United States, to apply stricter requirements in trade protection cases."

- Foreign Ministry spokesman Le Thi Thu Hang, July 2019

**EU-Vietnam FTA will increase competition in** high-tech sector in Vietnam

Customs duties to be eliminated.

50<sub>BEUR</sub> goods and services. Values of traded



Main exports to VN include: hightech, electrical, machinery, aircraft.



Main exports to EU include: telephone sets, footwear, textiles, rice.



### Key messages

Recap from our previous APCTT-ESCAP presentation – we are facing a new world market, where all players need a real strategy

The role of nations in power, prosperity and poverty – understanding the effect of originating nation institutions

When the big squabble, doors can open but also close fast – politics can have big effects

Urge to internationalize might prompt quick sales approaches but growth SMEs need to execute a systematic strategy

Case studies on growth – understanding the big picture and considering all angles is key for success

Conclusion and Q&A



## Without a dedicated entry strategy, many young companies fall to the pitfalls of relying on the "sales" approach only for short-term gain

#### Entry strategy approach versus "sales" approach to international markets

	"Sales" approach	Entry strategy approach (go-to-market system)
Time horizons	Short-run.	Long-run (say, 3 to 5 years).
Target markets	No systematic selection.	Selection based on analysis of markets/sales potential.
Dominant objectives	Immediate sales.	Build permanet market position.
Resource commitment	Only enough to get immediate sales.	What is necessary to gain permanent market position.
Entry mode	No systematic choice.	Systematic choice of most appropriate mode.
New product development	Exclusively for home market.	For both home and foreign markets.
Product adoption	Only mandator adaptions (to meet legal/technical requirements) of domestic products.	Adaption of domestic products to foreign buyers' preferences, incomes, and use conditions.
Channels	No effort to control.	Effort to control to drive market objectives/goals.
Price	Determined by domestic full cost with some ad hoc adjustments to specific sales situations.	Determined by demand, competition, objectives, and other marketing policies, as well as cost.
Promotion	Mainly confined to personal selling or left to middlemen.	Advertising, sales promotion, and personal selling mix to achieve market objectives/goals.

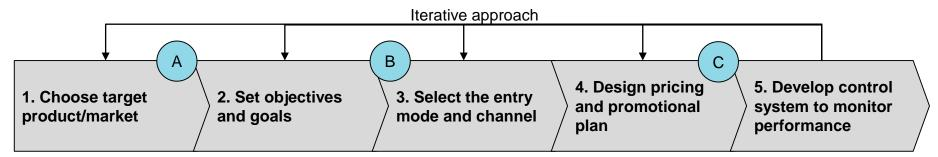
Without a go-to-market system with entry strategy for a product/target market, a company only has a "sales" approach.

Source: Franklin R. Root, Entry strategies for international markets (2008).



# A go-to-market (GTM) system is needed for long-run success, where entry strategy can be continuously reviewed and updated

Three common decision making pitfalls during GTM journeys



A. Availability bias, grasping the first opportunities, can lead executives in rushing into a decision to enter a market without a proper market scanning exercise can lead to dire consequences and bad subsequent decisions to make up for the initial choice.

B. A rush decision to enter market often entails a "sales approach" when deciding on the entry mode with an objective is to get an immediate sales instead of building a permanent position in the host market, which is not viable in the long run.

C. It is important to not downplay the need for cultural sensitivity when forming management team to lead/manage international expansion efforts, who must be able to be the "messenger" especially between two distant cultures to ensure timely strategy adaptation and effective governance.

Source: Reddal analysis based on recent client work, Franklin R. Root, Entry strategies for international markets (2008)



# Recent work with European and Asian companies highlights the importance of avoiding decision bias to rush into market expansion and cultural sensitivity for successfull execution

**Practical tips in executing a GTM strategy** 

(	GTM tips	Client case	Lessons learnt
$\checkmark$	Culture bridges are important	A Nordic part manufacturer with entry into China	<ul> <li>Be sensitive about cultural differences</li> <li>Having someone familiar with two distant cultures as communication bridge us beneficial while avoiding psychological alliance</li> </ul>
$\checkmark$	Creative field research is essential	A Nordic energy company sourcing new supplies in China	<ul> <li>Desktop research is handy but has clear limitations</li> <li>Field research leveraging supplier, partner connections, government agencies, cold call is essential in building fact-based approach</li> </ul>
$\checkmark$	Own networks can be insightful	A Nordic energy company expanding into new EU markets	<ul> <li>Using external research companies might be costly yet ineffective without clear objectives and scopes</li> <li>Leverage inhouse contacts for first-hand insights can be more efficient</li> </ul>
$\otimes$	Do not rush into partnership	German part manufacturer with entry into Korea	<ul> <li>Over-reliance on a limited distributor network can be costly</li> <li>Lack of proper scanning and distributor relationship governance can risk brand damages which takes years to rebuild</li> </ul>
$\otimes$	Lack of market understanding limits scalability	Vietnamese part manufacturers with entry into EU	Tendency to grab at the first sales opportunities without clear value propositions in a new markets limits scalability
$\checkmark$	Expatriate network can be helpful	Vietnamese agricultural products with entry into Nordics	Consumer product SMEs can leverage existing expatriate network in the host country to do a quick market-product fit validation

Source: Reddal analysis based on recent client work.



### In sanctioned countries like Iran, reverse engineering is a key technology development process both for local demands but also future market expansion

#### Role of reverse engineering in accelerating technical and internationalization capacity

Unlike duplicating, reverse engineering is a systematic process that can lead to innovation

> Disassemble/ de-formulate

2. Observe

how it works

1. Determine

design

purpose

Documentation

5. Report /

redesign

4. Analyze

**Examples of commercial** outcomes

Domestically produced

the 1st genereration but also latest models.

radiopharmaceuticals being exported to 15 countries including Egypt, India, Pakistan, Iraq, Lebanon, Syria, and some EU countries. Same functionalities

with lower costs

or

Iran used to have to enhanced import centrifuges but **functionalities** through the process of reverse engineering, now able to produce not only

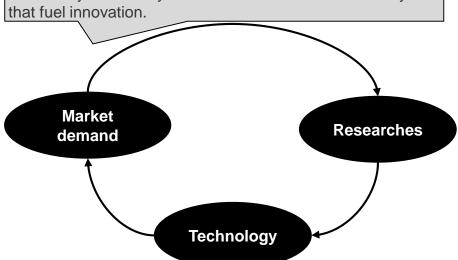
Source: Dehaghi and Goodarzi, "Reverse Engineering: A Way of Technology Transfer in Developing Countries like Iran", International Journal of e-Education, e-Business, e-Management and e-Learning, IEEE GlobalSpec's Engineering360 (2011), press clippings, Reddal analysis.

# Technical investments in developing countries may be driven by factors such as oil income (Iran) or real estate/consumer sector profits (Vietnam)

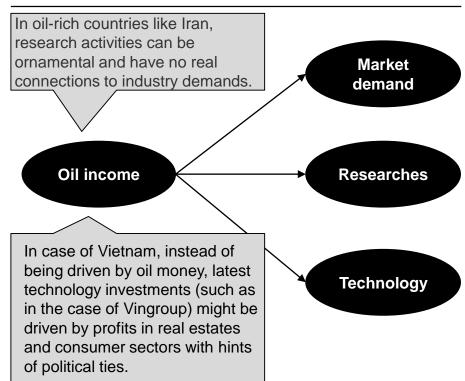
#### Technology development in market vs. non-market driven economies

In developed countries, technology and innovations normally initiated by market demands

In industrial countries, research and technology development is normally initiated by market demands in an endless cycles



In developing countries, technology and innovations can be initiated by other factors



Source: Dehaghi and Goodarzi, "Reverse Engineering: A Way of Technology Transfer in Developing Countries like Iran", International Journal of e-Education, e-Business, e-Management and e-Learning, IEEE GlobalSpec's Engineering360 (2011), press clippings, Reddal analysis.

### It remains to be seen how such willfull yet systematic and deliberate efforts contribute to boosting technological advances in a developing country

Systematic venture into technology development from deep pocket Asian consumer conglomerates – VinGroup (Vietnam)

### Vingroup path from a real estate and retail conglomerate into the local tech scene



 Founded by Pham Nhat Vuong in early 2000s with two main arms: Vinpearl (resorts) and Vincom (retail)

Revenue 5.3 BUSD (2018)

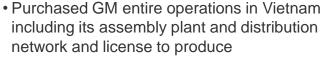
Profit 1.2 BUSD (2018)

 2012: both brands merged into Vingroup and expanded into healthcare with Vinmec, into education with Vinschool in 2013, grocery with VinMart, luxury residential apartments with Vinhomes in 2014, automobile with Vinfast in 2017, higher education with VinUni, pharmaceuticals with VinFa, smartphones with VinSmart and technology with VinTech in 2018

- In 2019, its greenfield automobile plant inaugurated in Hai Phong after two years of construction
- VinFast capacity: 250,000 cars annually in next 5 years

How Vingroup ventured into automotive with VinFast despite previous lack of expertise

Acquired foreign tech and design capabilities



 First two SUV models built on BMW frame, components engineered by Canadian Magna International, parts made by German Robert Bosch and design by Italian Pininfarina

Managementand R&D expertise transfer

Local skill and supporting industry development

- Five of VinFast top leadership team came from GM Vietnam, inculding CEO Jim DeLuca
- Joint research center staffed by both international and local experts with close connection with German suppliers
- 8 on-going projects to develop supporting industries with 50% localization aim
- A local vocational school to be opened in the plant proximity

Source: VinGroup website, press clippings.



### Key messages

Recap from our previous APCTT-ESCAP presentation – we are facing a new world market, where all players need a real strategy

The role of nations in power, prosperity and poverty – understanding the effect of originating nation institutions

When the big squabble, doors can open but also close fast – politics can have big effects

Urge to internationalize might prompt quick sales approaches but growth SMEs need to execute a systematic strategy

Case studies on growth – understanding the big picture and considering all angles is key for success

Conclusion and Q&A



### Booming regional market motivated an East Asian SME to acquire know-how from a small but advanced Nordic underwater vessel maker

**Driving factors for decision to acquire technology** 

Booming market + ready access + mature technology = what can go wrong?



#### Market shows great potential

- Tourism underwater market is booming in East and South-east Asian regions as thriving midclass drive tourism
- Supply of suitable underwater vessels are highly limited due to high technical entry barrier – only few manufacturers in the world are in the business





### The company has ready market access and local facility

- A regional marine player is eager to capture the opportunities
- Company has experience from research vessel, ready market access and local production facility
- However company lacks experience and know-how in building tourism suited vessels





### A European company has advanced technical know-how

- The company has built several models of tourism underwater vessels, and owns some of the drawings
- The owner and core technical team are at retiring age, and look for people to carry on the business
- Both parties positive to the acquisition after several rounds of contact



### When conducting cross-border M&A you need to understand differences in legislation, culture and business practices – beforehand!

#### **M&A process in international context**

Unfortunate in this case, the client only took it seriously and reach out us when things started to fall apart – all can be avoided with proper pre-deal and deal execution actions.



Pre-deal considerations

• Prior to initiating the M&A process you need to be aware of possible differences in legislation, accounting standards, culture, way of doing business and political stability

Existing and new management

- The role of the management is also crucial to understand in an early stage
- In some countries it is vital that the management is not changed due to the importance of client networks and it might also be that the management has important relationships with authorities

Post merger integration (PMI)

- The PMI-process can be highly affected by cultural differences
- Conducting a too ambitious and fast-paced PMI in a country where changes generally are made over longer periods can have adverse affects on the business

Other aspects

• Other important aspects to consider are the macro situation of the country, including political risk, stability of markets, exchange rate risks and other risks affecting the entire country

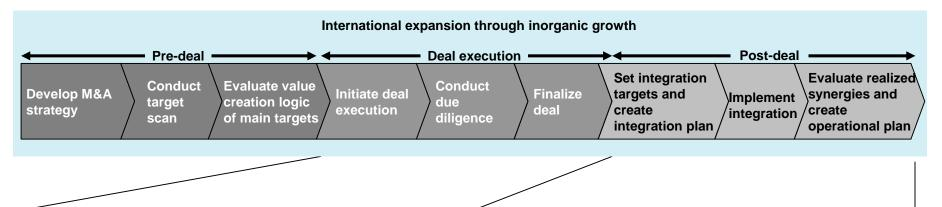
Note: M&A = mergers and acquisitions.



## Inexperienced in global M&A, the East Asian SME underestimated the significance of post merger integration and due diligence

#### Key issues identified in the acquisition process

- No issue/good practice
- Moderate issue
- Serious issue



- Legal due diligence is done with a local branch of a reputable global law firm in the target SME's home country
- Some flags have been raised in the DD report, for example, ambiguity over ownership of some core technical assets
- However these flags were ignored by the eager acquirer who is fully biased by the huge market potential and try to accelerate the process in order to secure first mover advantage
- No other forms of due diligence, such as business due diligence, was done

- Post merger integration were completely neglected until the collaboration hit a rock
- Acquirer's capability of managing the acquired company was overlooked – lack of local presence also contributed to the difficulty of integration
- Language and cultural barrier further dampened the situation although an on-site interpreter was hired by the acquirer, this in fact caused more issues as person was not able to convey root causes in rift between parties



# Conflict of working culture and way of conducting business in general undermines mutual trust, resulting in disrupted operation

#### **Drivers of conflicts**

Without transparency and trust, things escalated quickly and were hard to correct!

#### Contractual

- Versions of the pre-contract memo and contracts were poorly managed and misaligned
- Some of the contract clauses, like stock option incentives and buy-back clauses were not clearly defined – resulted in different interpretations

#### **Financial**

- Difference in revenue recognition and order management brought unnecessary confusion
- Untimely payments due to foreign exchange restrictions and lack of transparency caused further mistrust and dissatisfaction

#### **Administration and HR**

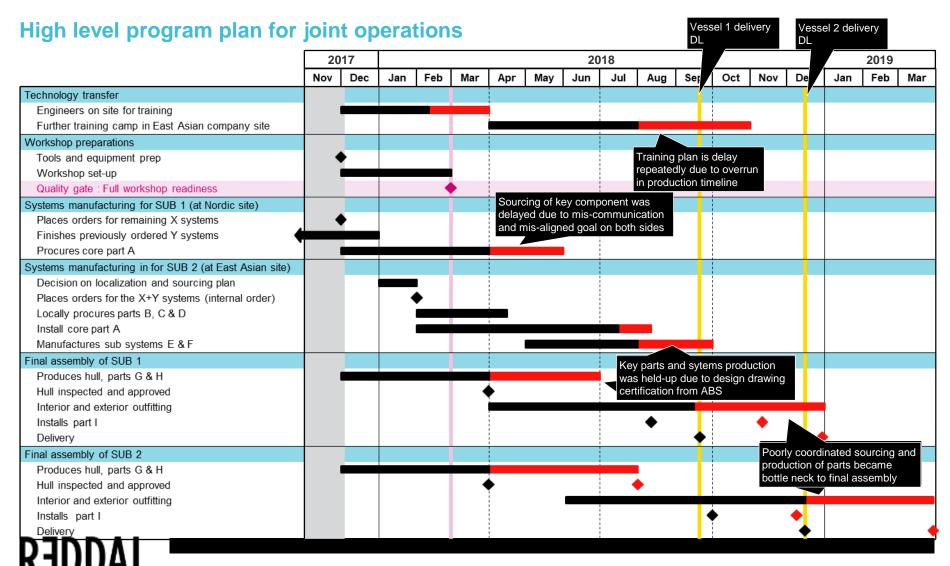
- Staff (interpreter) suggested by the East Asian company to the acquired company caused suspicion among local staff
- The acquired company MD expected full control of "his" company, while the East Asian company thought it has full authority to "manage" its subsidiary

#### Consequences

- Disagreement in payment recognition raised tension in every management meeting
- Board dismissed MD in the acquired company, but still lacked capability to manage the local subsidiary effectively
- Auditing team was sent from the parent company to check book on site amid the chaotic situation, sending wrong messages to the staff (further distrust)
- · Legal action was taken to settle the disputed incentives
- · Lack of mutual trust also makes further attempts to fix the situation difficult

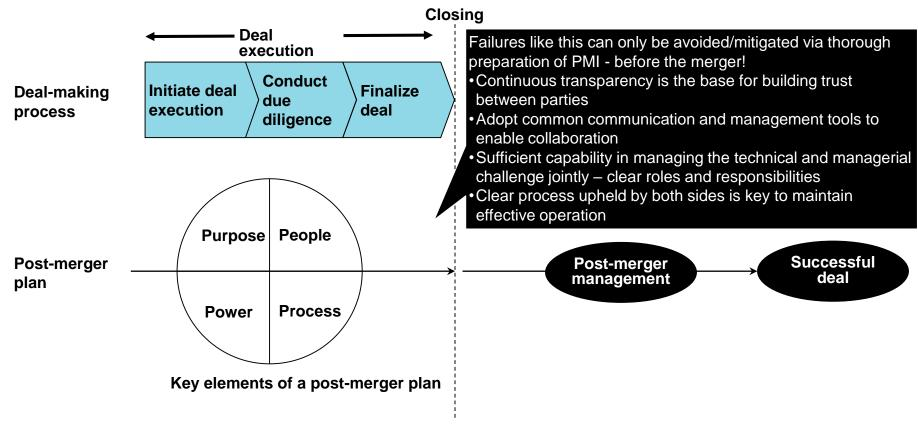


### Continued delays and unexpected issues in sourcing, production and certification process caused first two orders to miss delivery deadlines



# Building sufficient capability to maintain transparent and collaborative way of working is the basis to enable integration

Learnings and mitigation: post-merger planning parallel to deal



Source: Reddal case analysis; framework adapted from McKinsey & Company.



# Initiating global sales of an Asian production equipment manufacturing company through systematic network building

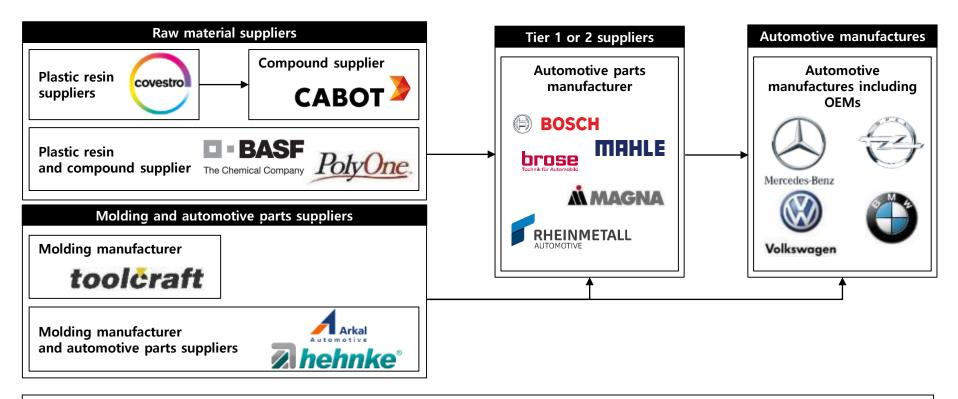
Global market expansion – network building

Methodology	Case summary
Industry analysis and target prioritization  Select target countries (2-3) and analyze value chain	<ul> <li>An Asian production equipment supplier wanted to expand market in Europe by obtaining potential customers</li> <li>The company's offering is specialized, thus industry analysis and value chain analysis were required in the</li> </ul>
	beginning
Identify target contacts	<ul> <li>Key challenges and solution</li> <li>The European companies who are interested in improving cost position already have partnerships with companies in China</li> </ul>
Initiating contacts via cold emails and calls	<ul> <li>In addition, the European market has higher standards on products, thus value proposition of a company had to be carefully reviewed</li> </ul>
Meeting and follow up	A systematic cold emailing and calling process     was done where the contact list is carefully     selected after analyzing the full value and supply     chain of industry
	<ul> <li>Emails were reviewed and tailored to improve the hit rate</li> <li>Follow-ups done to arrange a physical meetings for sales director to introduce the company and discuss further</li> </ul>



# Understanding the full value and supply chain of an industry is a first step in order to reach out to the most relevant targets

#### Value chain and supply chain analysis



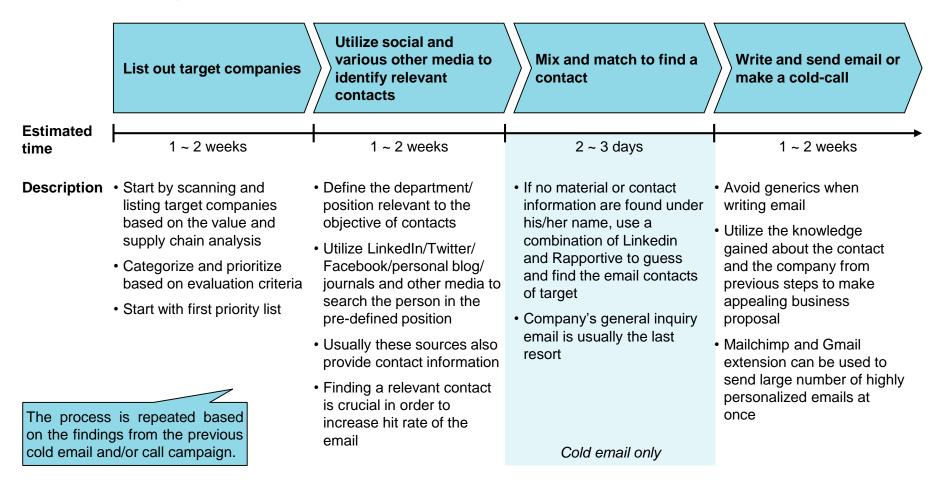
#### **Description**

- Mapping out major participants in the market helps to map which company or area of the value chain should be targeted
- This process also helps understanding other players' business characteristics and its own problems
- Such in-depth understanding helps writing very personalized appealing cold-email at later stage



# Success rate of cold emails and cold calls can be increased with careful selection of contact, optimized contents and tools

#### **Cold-contacting process overview**





### Middle eastern company acquired a European component manufacturer to manage costs and build a platform for international expansion

#### Rationale behind the acquisition

Manage costs

- Expand the component and raw material suppliers' network and get access to more cost-effective new suppliers
- Reduce dependency on few component suppliers
- · Leverage economies of scale to reduce costs



Develop technical know-how

- Proximity to technical HR pool
- Acquiring R&D and component production technologies to become more independent in the product portfolio
- After filling the technological gaps, expand into new products



Build a platform for international expansion

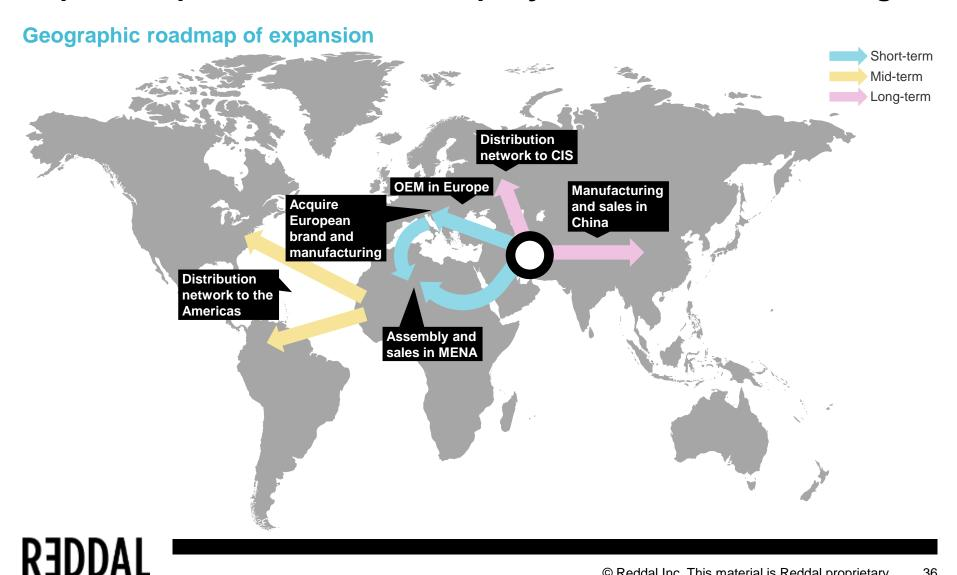
- Proximity to new target markets
- Own a brand with international appeal to ensure competitiveness
- Boost OEM sales in Europe with the help of the acquired brand's sales and distribution network
- Better access to sales HR pool



OEM = Original equipment manufacturer (company with own brand and end-product).



### Geographical expansion phases were prioritized based on the required capabilities and the company's readiness for each stage



### For a successful acquisition, a systematic approach should be defined and followed

Systematic approach to acquisition (methodology)

Defining the strategic roadmap

Identifying current needs and potential synergies

Target scanning and selection

Risk assessment and mitigation

- Build an international platform for growth (initial 4-5 years)
- Strengthen international presence and penetrate deeper in existing markets (following 2-3 years)
- Expand to new markets (final 2-3 years)

- Technological know-how to expand product portfolio and reduce costs
- Brand with international reputation
- Sales and distribution channels
- Logistics infrastructures

- For each candidate analyze:
- Company overview
- Key financial metrics
- Go to market strategy
- Market position
- Product portfolio
- Relevant brands owned by targets

- Economical risks
- Cultural risks



## Required design and production technology would be analyzed through the whole product portfolio

### Technology gap analysis – what the acquired company should provide

		Have required capability		an feasibly develop internally
	Would like to but cannot feasib	• • •	•,	Prefer to source externally
Group	Technology	Product 1	Product 2	Products3
Product	Product design			
	Product improvement			
	_Product manufacturing			
Procurement	Component sourcing			
	_Material sourcing			
Components	Water regulation			
	Heat generator			
	Heat exchanger			
	Electronics (circuit board)			
	Storage tanks			
	Sensors			
	_Plastic components (design)			
Manufacturing capability	Press			
and manufacturing know	- Press tooling			
how	Brass forging			
	Aluminum die casting (small and large)			
	Die cast tooling			
	Assembly			
	Quality assurance and testing			
	Welding			
	Enameling			
	Powder painting			
	Liquid painting			
	Brazing			
	Insulating			
	Injection molding (for plastic componenets)			



### Key messages

Recap from our previous APCTT-ESCAP presentation – we are facing a new world market, where all players need a real strategy

The role of nations in power, prosperity and poverty – understanding the effect of originating nation institutions

When the big squabble, doors can open but also close fast – politics can have big effects

Urge to internationalize might prompt quick sales approaches but growth SMEs need to execute a systematic strategy

Case studies on growth – understanding the big picture and considering all angles is key for success

**Conclusion and Q&A** 



## Understand the picture, do your homework, and invest in interpersonal relationships

### **Summary**

- •Understand the institutional factors that may influence your situation and how you ended up where you are if you want to commercialize your technology must understand big picture
- Understand the real market and the real opportunity
- •Make sure you have a solid methodology for what you want to do a step by step process that guides you and your team
- •Do your homework spend time to understand the industry, its value chain and the competitive landscape
- •Build interpersonal relationships in the end it is all about trust and collaboration
- •... and, in the end, check everything... In business (especially entrepreneurship) only the paranoid survive...

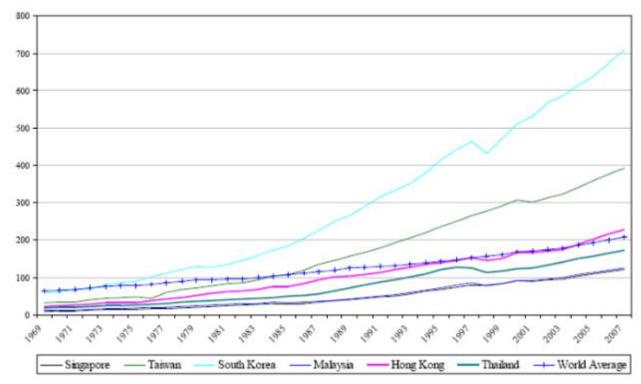




## Among similar nations, Korea's growth rate has been stunning and is only surpassed by China

### **Countries with highest GDP growth (excluding China)**

#### Real GDP



Prepared and copyright by Gene Shackman. The Global Social Change Research Project http://gsociology.icasp.org Data from USDA
The International Macroeconomic Data Set
http://www.ers.usda.gov/Data/Macroeconomics/

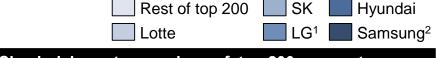
Source: Prof. Jaehoon Hahn, Yonsei University, Introduction to the Korean economy and society (lecture).

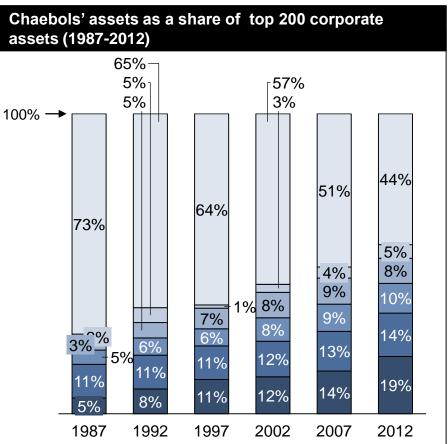


### Korea used interventionist/protectionist strategy to drive manufactured goods exports by subsidizing target industries and related chaebols

### Korean growth and industrial policy

Guided capitalism model			
Period	Main policy direction		
1950s	Import substitution     Price stability		
1962-1971	<ul> <li>Policy shift to export promotion (EP)</li> <li>Expanding SOC<sup>3</sup></li> </ul>		
1972-1981	Heavy and Chemical Industrialization under EP		
	<ul> <li>Administered credit allocation</li> <li>Import substitution of parts and components</li> </ul>		
1982-1991	<ul><li>Industrial rationalization</li><li>Initial liberalization and opening</li><li>Shift to private sector initiatives</li></ul>		
1993-1998	<ul> <li>Deregulation</li> <li>Globalization (capital and foreign exchange liberalization)</li> <li>Fairness and transparency in industrial and trade policy</li> <li>Technology based industrial policy</li> </ul>		





<sup>&</sup>lt;sup>1</sup> Includes LG, GS, LS and their affiliates; <sup>2</sup> includes Samsung, Shinsegae, CJ and Hansol; <sup>3</sup>Social overhead capital such as roads, schools and hospitals. Source: ERRI, 재벌및 대기업으로의 경제력집중과 동태적 변화분석; Ahn, The outward-looking trade policy and the industrial development of South Korea.



Productivity gap between Korean SME and conglomerates continues to be a major issue CAGR<sup>3</sup> SME Large Productivity index<sup>2</sup>: SME vs. large corporations SME productivity has been lower than large enterprises consistently -1.4% 1.92 and has been growing at lower rate 4.3% 1.81 4.9% 1.58 1.15 1.09 1.08 1.06 0.98 0.85 0.75 0.63 0.54 0.53 0.35 2014 1983 1990 1995 2000 2005 2010 Relative SME 66% **72%** 65% 80% 69% 57% 64% productivity

Note: <sup>1</sup>SME includes companies with 10 – 300 employees; <sup>2</sup> Total productivity index, including labor and capital; <sup>3</sup>Compounded annual growth rate Source: KEIT (2017).



### Without a dedicated entry strategy, many young companies fell to the pitfalls of relying on the "sales" approach only for short-term gain

### Entry strategy approach versus "sales" approach to international markets

	"Sales" approach	Entry strategy approach (go-to-market system)	
Time horizons	Short-run	Long-run (say, 3 to 5 years)	
Target markets	No systematic selection	Selection based on analysis of markets/sales potential	
Dominant objectives	Immediate sales	Build permanet market position	
Resource commitment	Only enough to get immediate sales	What is necessary to gain permanet market position	
Entry mode	No systematic choice	Systematic choice of most appropriate mode	
New product development	Exclusively for home market	For both home and foreign markets	
Product adoption	Only mandator adaptions (to meet legal/technical requirements) of domestic products	Adaption of domestic products to foreign buyers' preferences, incomes, and use conditions	
Channels	No effort to control	Effort to control to drive market objectives/goals	
Price	Determined by domestic full cost with some ad hoc adjustments to specific sales situations	Determined by demand, competition, objectives, and other marketing policies, as well as cost	
Promotion	Mainly confined to personal selling or left to middlemen	Advertising, sales promotion, and personal selling mix to achieve market objectives/goals	

Without a go-to-market system with entry strategy for a product/target market, a company only has a "sales" approach

Source: Franklin R. Root, Entry strategies for international markets (2008)



### Past Korean cases show that while OEM experience can expediate the tech transfer, investment in in-house R&D is even more critical

#### In-house R&D essential for hi-tech SMEs in internationalization – Korean cases

Firm	Products	Incumbent competitors	Tech acquisition sources	Performance
SunStar	Embroidery machinery	• Tajima (Japan)	<ul><li>In-house R&amp;D</li><li>Licensing from Belgian firms</li></ul>	Largest market share in the world market
(HJE)	Helmets	Shoei (Japan)     Bieffe (Italy)	• OEM • In-house R&D	20% of world market share
JUSUIG	Production equipment for semiconductor and flat panels	• AKT (U.S.)	<ul><li>In-house R&amp;D</li><li>Collaboration with universities</li></ul>	33% world market share

#### **Observations**

- HJC leveraged the learnings from their previous position as OEM parts supplier to further develop their own product and brand
- SunStar and Jusung leveraged other channels to expediate the technology acquisition process: licensing and collaboration with academia
- These cases suggest that tech transfer alone is not enough and in-house R&D must integral part to develop competitiveness

Source: Lee, Economic catchup and technological leapfrogging



### Manufacturing share of GDP is declining worldwide – manufacturing export led growth will not be the panacea it used to be

### **Manufacturing share of GDP**

#### Percent

Regions	2000	2005
East Asia and Pacific	19	15
Europe and Central Asia	25	23
Latin America and Caribbean	17	14
North America	16	12
South Asia	15	16
Sub-Saharan Africa	11	11
Tanzania	9	6
World	19	15
Low income	10	8
Lower middle income	17	16
Upper middle income	24	21
High income	18	15

#### **Implications**

- Share of manufacturing in GDP is declining everywhere in the world
- Stiglitz argues that this is the result of manufacturing productivity exceeding the rate of increase in demand
- 20<sup>th</sup> century national growth model characterized by export-led growth will not work in the future to the extent it did for East Asian countries
- Developing nations today need to define new national growth strategy that balances industry, services and other parts of the economy

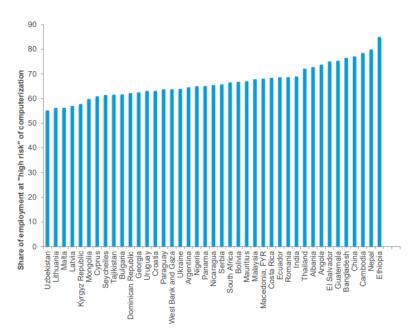
Source: World Bank Development Indicators from Stiglitz, UNU-WIDER Conference Presentation (2018)



## Reaching prosperity is getting harder for developing countries – their workforce is more susceptible to automation overall

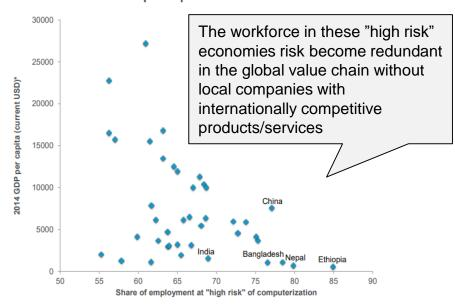
### Impact of automation on workforce

Figure 2. Developing Countries Susceptibility to Automation



Source: World Bank Development Report 2016; based on Frey and Osborne (2013) methodology, Citi Research

Figure 3. Countries Susceptibility to Automation is Negatively Associated with their GDP per Capita



Source: World Bank Development Report 2016; World Bank national accounts data. Note: For Angola and Malta 2013 GDP per capita figures were used, Citi Research

Source: World Bank Development Indicators, Citi Research in "Technology at work v2.0: The future is not what it used to be."



# In addition, young technology companies in especially in regional trading hubs should build internal R&D capabilities and leverage digital technologies and service platforms to drive growth

**Practical tips for young technology SMEs** 



Avoid the OEM trap – being complacent in playing the role of part manufacturers in the global value chain



Invest in internal R&D to develop internationally competitive technology and products, and expansion abroad



Over-rely on low-cost advantages without realizing other value-adding advantages from local resources



Digital technologies make cross-border collaboration more easily, which young companies can leverage to build optimal teams



Overly ambitious expansion plan, risk stretching themselves too thin over mass expansion without a clear go-tomarket strategy/strategies



Digital and service platforms make scaled internationalization more feasible for young companies with local resources – but local know-how essential for success

Source: Reddal analysis



### Services can be more easily inserted into global economy, bypassing steps manufacturing went through in sequential internationalization

### Internationalization model: manufacturing vs. service

### Maunfacturing SME

#### Product based division of labor

### Value chain based division of labor

### Market based division of labor

sales

- Company establishes manufacturing subsidiary in low wage country
- Only low-value-added product manufacturing is relocated to the foreign subsidiary
- Low wage country is not yet the market for the product
- High-value-added product and R&D still remains in the home country headquarter

- Home country loses competitiveness in manufacturing even in the highvalue-added products
- Subsidiary undertakes the production of entire product line
- The low wage country is not yet the market for locally produced products
- Parent firm mainly handles R&D and marketing

- Low wage country market grows to have large enough in terms of purchasing power for product
- Subsidiary now handles not only the production but also conducts domestic marketing activities
- R&D for improving low-valueadded or local-market-oriented products are conducted by the subsidiary

#### **Service SME**

#### Market based division of labor

- When entering the new market, service firms usually focus on attractiveness of the target country in terms of purchasing power for sales
- While some localization effort for sourcing may be needed, usual focus is on localizing the marketing

Source: Lee, Economic catchup and technological leapfrogging



### Misfit combined local capabilities across multiple countries in a unique way to fuel its growth

#### Leveraging international connections for acceleration: Misfit Wearables

#### About Misfit (now part of Fossil Group)

M MISFIT  Founded in 2011 by Sony Vu (CEO and President), Sridhar Lyengar and former Apple CEO John Sculley



Offering: health tracker wearables



- Available in 20 countries (US, Canada Mexico, Brazil, UK, Germany, Italy, France, Switzerland, Spain, Sweden, Russia, Australia, China, Hong Kong, Japan, Singapore, Taiwan, South Korea and India)
- Acquired by Fossil Group at 260MUSD in November 2015

#### On organizing international operations in Vietnam\*

**Q:** What prompted the decision to have so many employees here [in Vietnam], aside from your background?

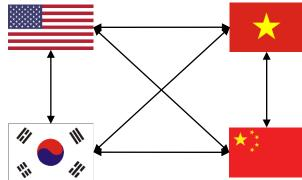
**Vu:** "So we have to get the best talent at the best price. So what we've done is optimized our hiring to be in places where we have an unfair competitive advantage"

**Vu:** "If you just come here with a mentality, I'm going to get cheap outsourced labor, then that's exactly what you're going to get...So we really give them [the Vietnamese staff] a lot of authority...And people rise up to the challenge"

Leverage the best of each world to gain competitive advantages and scale internal capabilities development fast

- Product design
- Funding
- Marketing and sales

Manufacturing



- Logistics and supply chain, operations, finance
- Customer service
- Data science and algorithm development
- Firmware engineering
- Graphic design
- Commercial product development

\*Interview with Sonny Vu conducted by CNET in 2015 Source: Company website, press articles



### Uber's struggles to scale in China, Russia and SEA illustrate that global success of digital services still require local know-how

#### Lessons learnt from some of Uber internationalization journey



#### Uber expansion timeline in selected markets



Jul 2014 – Uber officially launched in China. Also in Russia

August 2016 – Uber China merged into Didi Chuxing. Uber China would own 20% of the new entity. Didi to own \$1bn share in Uber global

July 2017 – Uber merged its operations in Russia, Azerbaijan, Belarus and Kazakhstan with Yandex. Uber would own 36.6% of the new entity

March 2018 – Uber sold its operations in SEA for 27.5% stakes in Grab – a Singapore based competitor

# Uber Slayer: How China's Didi Beat the Ride-Hailing Superpower

"We felt like the People's Liberation Army, with basic rifles, and we were bombed by airplanes and missiles."

By Brad Stone and Lulu Yilun Chen | October 6, 2016 Photographs by Ka Xiaoxi

From Bloomberg Businessweek

### Uber stages retreat in Russia as it merges with rival Yandex

Ride-hailing company makes second embarrassing climbdown after selling its Chinese operations last year

Technology

**Grab Vanquishes Uber With Local Strategy, Billions From SoftBank** 

By <u>Yoolim Lee</u> March 26, 2018, 10:00 PM GMT+3

Uber's defeat in Southeast Asia calls into question its "barge in" expansion strategy worldwide

By Josh Horwitz - March 20, 2019



## Grab focused on building "segmented, localized and tailored service" to foster customer experience and loyalty

### Grab localization strategy to succeed in regional expansion

**South East Asia special characteristics** 





 Traffic congestion make motorbike a more convenient and faster choice





 GrabBike was launched in 2014, two years ahead of Uber Motor



 Cash payments are still prevalent in many South East Asian cities





 Grab has traditionally accepted cash payments, long before Uber began to pilot it, first in India in 2015



 SEA is a fragmented region with different languages; many still do not speak English





 Grab launched GrabChat in 2016 with template messages and auto translation for quick communication between drivers and riders



 Durian is a special and popular local fruit in many parts of SEA



 Grab organized special campaigns/ redeem offer for special treats of highquality durian

